

# **Compact Electric Actuators**

AC and DC Voltages 18 Nm/160 inch lbs

series 5617

#### Features

- Miniature industrial quality quarter turn (90°) rotation
- Excellent power to size ratio only 4.6"H x 3"D
- Type 4X and IP67 weatherproof aluminum alloy enclosure
- Visual valve position indicator
- Manual override
- ISO5211 multi-flange valve mounting
- Heavy duty motor with overload protection
- Two auxiliary limit switches included with on-off models
- Self-locking all metal gear drive, no additional brake required
- EPS- Electronic Positioner models available
- Agency Approvals by CSA and CE

#### Applications

Industrial quality, extremely compact electric actuators are typically used to automate quarter turn (90°) ball valves and dampers. The 5617 series actuator is quick and easy to install with standard ISO5211 multi-flange mounting and a double square output drive. The actuator can be mounted in any orientation.

#### Operation

Electric actuator uses power-to-open and power-to-close, stays in the last known position with loss of power. On receipt of a continuous voltage signal, the motor runs and via a rugged all metal gear system rotates 90°. The motor is automatically stopped by internal cams striking limit switches. On receipt of a reversing continuous signal, the motor turns in the opposite direction reversing the output drive position. Actuators with EPS positioner use an analog input signal to control the drive output position. Rugged self-locking all metal gear train eliminates the need for additional braking.

#### Construction

Enclosure	Anti-corrosive coated aluminum alloy, Rated Type 4X and IP67
Output Drive	ISO5211 aluminum alloy, female double square
Visual Position Indicator	Yellow indicator with transparent clear cover
Gears	Rugged all metal flat and worm gears, self locking
Fasteners	Stainless Steel
Electrical Connections	Prewired cable with flying leads, 3 meters (9.8 feet)
Manual Override	Standard hex wrench (included) with protective cover
Motor	Heavy duty integral to housing
Product Nameplate	Metal with protective coating



### Description

Excellent power to size ratio performance packed electric actuators take the valve automation industry to the next level. Features include compact size, rugged motor integral to actuator housing, all metal gears, manual override for emergency hand operation, visual valve position indicator and Type 4X and IP67 weatherproof enclosure. On-Off units include two auxiliary dry contact limit switches used to confirm valve position. Actuators with EPS positioner utilize a 4-20mA analog input signal to position the output drive anywhere between 0-90° and actuated valve flow can be controlled 0-100%.

### Approvals



- CSA certified
  - Certified to UL429 and CSA C22.2 No.139-13
  - UL50E Type 4X weatherproof enclosure
- CE mark
  - ISO5211 mounting
  - IP67 weatherproof enclosure




# **Compact Electric Actuators**

SERIES **5617** 

Construction Features 18 Nm/160 inch lbs

### **Construction Features**



#### Available Actuated Models





Specifications Guide 18 Nm/160 inch Ibs

### **Selection Guide**

Stock Number	Tor Nm	que in Ibs	Voltage	Current F.L. Amps	Cycle Time* /90° (seconds)	Duty Cycle	Valve Mounting ISO5211	Square Output Drive	Agency Approvals	Enclosure Type
ELECTRIC ACTUATORS OPEN-CLOSED version										
561701	18	160	AC110 50/60 Hz	0.3	12	60%	F03, F04, F05	11mm	CSA/CE	4X, IP67
561702	18	160	AC24 50/60 Hz	1.7	12	60%	F03, F04, F05	11mm	CSA/CE	4X, IP67
561704	18	160	DC24	0.7	11	60%	F03, F04, F05	11mm	CSA/CE	4X, IP67
ELECTRIC ACTUATORS with EPS POSITIONER, 4-20mA INPUT										
561708	18	160	AC110 50/60 Hz	0.3	12	60%	F03, F04, F05	11mm	CSA/CE	4X, IP67

\* No load cycle times listed, full load cycle time 15 seconds

Voltage Tolerance: AC +/- 10%, DC +/- 5%

#### **Electric Actuators**

Valworx quarter turn electric actuators use power-to-open and power-to-close, stays in the last known position with loss of power. The actuator will rotate the output drive 90° to open or close ball valves or other type valves requiring a quarter turn function. Limit switches automatically stop the motor drive in either the open or closed position as required.

#### **EPS - Electronic Positioning System**

Valworx electric actuators with EPS- Electronic Positioning System provides an accurate valve positioning function whereby the movement of the actuator is controlled by a 4-20mA analog input control signal. Any change in the input signal results in a corresponding and proportional change in the position of the actuator output drive.

An internal microprocessor on the EPS circuit board continuously monitors the analog input and output signals and compares them to the physical position via a precision potentiometer feedback system, moving the actuator output as required to balance the signals. The EPS system is calibrated for  $0-90^{\circ}$  rotation at the factory. A 4-20mA output monitoring signal is provided as standard. The following functions are standard on the EPS module:

- Factory Calibration
- 4-20mA position output monitoring signal
- Selectable fail mode: Actuator will fail closed, fail open or stop in place (default setup) with loss of input command signal, provided main power is maintained. Actuator will stop in last known position with loss of main power.
- Local electrical manual operation using onboard switches (located under the top cover).
- Power on and diagnostic LED located under top cover.



# 561701

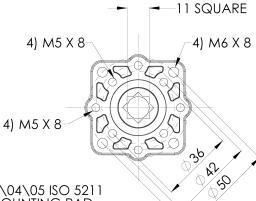
SERIES 5617

**Compact Electric Actuator** AC110, 18Nm/160 inch lbs



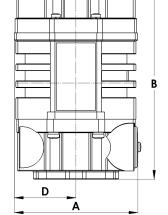
Specifications	Stock Number
	561701
Type Operation	On-Off (Open-Closed)
Max Torque	18 Nm / 160 inch lbs
Voltage	AC110 50/60Hz +/- 10%
Current - Full Load Amps	0.3 A
Working Time (0-90°/no load)	12 sec
Duty Cycle	60%
Enclosure	Aluminum alloy
Enclosure Protection	Type 4X & IP67 weatherproof
Electrical Connections	Prewired cable with flying leads 3 meter (9.8 feet)
Working Angle Std <sup>o</sup>	90°
Temperature Range	-22 to +140 °F (-30 to +60 °C)
Motor Protection	Thermal overload
Motor Limit Switches	2 x SPDT
Auxiliary Limit Switches (2)	3A@125/250VAC, 30VDC resistive
Anti-condensation Heater	none
Manual Override	Hex wrench
Valve Mounting per ISO5211	F03, F04, F05
Output Drive (female double sq.)	11mm
Weight	2.7 lbs (1.2 kg)

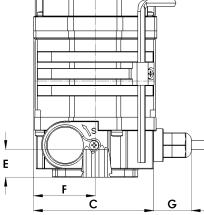




F03\04\05 ISO 5211 MOUNTING PAD

Stock Number		A	В	C	D	E	F	G	Weight
561701	inch	2.95	4.6	2.87	1.48	0.67	1.48	0.91	2.7 lbs
	mm	75	117	73	37.5	17	37.5	23	1.2 kg








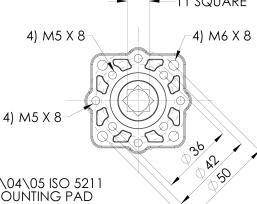
## 561702

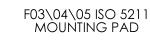
Compact Electric Actuator AC24, 18Nm/160 inch lbs

series **5617** 

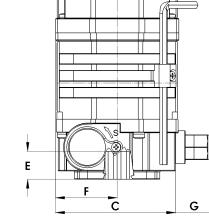
Specifications	Stock Number
	561702
Type Operation	On-Off ((Open-Closed)
Max Torque	18 Nm / 160 inch lbs
Voltage	AC24 50/60Hz +/- 10%
Current - Full Load Amps	1.7 A
Working Time (0-90°/no load)	12 sec
Duty Cycle	60%
Enclosure	Aluminum alloy
Enclosure Protection	Type 4X & IP67 weatherproof
Electrical Connections	Prewired cable with flying leads 3 meter (9.8 feet)
Working Angle Std <sup>o</sup>	90°
Temperature Range	-22 to +140 °F (-30 to +60 °C)
Motor Protection	Thermal overload
Motor Limit Switches	2 x SPDT
Auxiliary Limit Switches (2)	3A@125/250VAC, 30VDC resistive
Anti-condensation Heater	none
Manual Override	Hex wrench
Valve Mounting per ISO5211	F03, F04, F05
Output Drive (female double sq.)	11mm
Weight	2.7 lbs (1.2 kg)







Stock Number		A	В	C	D	E	F	G	Weight
561702	inch	2.95	4.6	2.87	1.48	0.67	1.48	0.91	2.7 lbs
301702	mm	75	117	73	37.5	17	37.5	23	1.2 kg






## 561704

Compact Electric Actuator 5 DC24, 18Nm/160 inch lbs

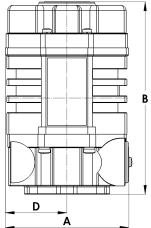
series **5617** 

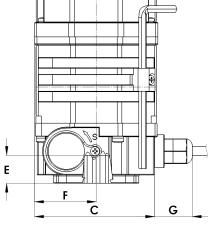
Specifications	Stock Number
	561704
Type Operation	On-Off (Open-Closed)
Max Torque	18 Nm / 160 inch lbs
Voltage	DC24 +/- 5%
Current - Full Load Amps	0.7 A
Working Time (0-90°/no load)	11 sec
Duty Cycle	60%
Enclosure	Aluminum alloy
Enclosure Protection	Type 4X & IP67 weatherproof
Electrical Connections	Prewired cable with flying leads 3 meter (9.8 feet)
Working Angle Std <sup>o</sup>	90°
Temperature Range	-22 to +140 °F (-30 to +60 °C)
Motor Protection	Thermal overload
Motor Limit Switches	2 x SPDT
Auxiliary Limit Switches (2)	3A@125/250VAC, 30VDC resistive
Anti-condensation Heater	none
Manual Override	Hex wrench
Valve Mounting per ISO5211	F03, F04, F05
Output Drive (female double sq.)	11mm
Weight	2.7 lbs (1.2 kg)



4) M5 X 8

F03\04\05 ISO 5211 MOUNTING PAD





Stock Number		A	В	C	D	E	F	G	Weight
561704	inch	2.95	4.6	2.87	1.48	0.67	1.48	0.91	2.7 lbs
561704	mm	75	117	73	37.5	17	37.5	23	1.2 kg

 $\bigcirc$ 

ઝિ

A2-50

QKS



#### 561708 SERIES

**Compact Electric Actuator with EPS Positioner** AC110, 18Nm/160 inch lbs

5617

CSA Listed to UL429 and CSA C22.2

Output signal

Input signal

•+

0

Brown

Grey

Black

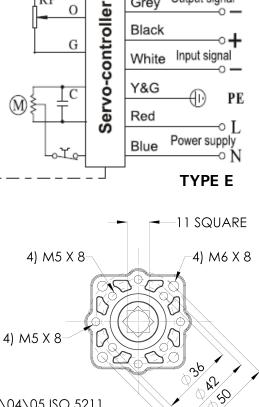
White

Y&G

(SPR) US

CE

Specifications	Stock Number 561708
Type Operation	EPS - Electronic Positioning System
Max Torque	18 Nm / 160 inch lbs
Voltage	AC110 50/60Hz +/- 10%
Input Signal	4-20mA
Output Monitoring Signal	4-20mA
Current - Full Load Amps	0.3 A
Working Time (0-90°/no load)	12 sec
Duty Cycle	60%
Enclosure	Aluminum alloy
Enclosure Protection	Type 4X & IP67 weatherproof
Electrical Connections	Prewired cable with flying leads 3 meter (9.8 feet)
Working Angle Std <sup>o</sup>	90°
Temperature Range	-22 to +140 °F (-30 to +60 °C)
Motor Protection	Thermal overload
Overall Accuracy	+ /- 1.5%
Anti-condensation Heater	none
Manual Override	Hex wrench
Valve Mounting per ISO5211	F03, F04, F05
Output Drive (female double sq.)	11mm
Weight	2.7 lbs (1.2 kg)



F03\04\05 ISO 5211 MOUNTING PAD

Stock Number		A	В	C	D	E	F	G	Weight
561708	inch	2.95	4.6	2.87	1.48	0.67	1.48	0.91	2.7 lbs
	mm	75	117	73	37.5	17	37.5	23	1.2 kg

В Ш  $\pi$ D Α

